

UNISONIC TECHNOLOGIES CO., LTD

BB179

Preliminary

DIODE

UHF VARIABLE CAPACITANCE DIODE

DESCRIPTION

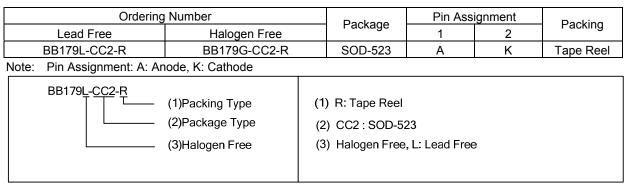
The UTC **BB179** is a planar technology variable capacitance diode providing the designers excellent matching performance, low series resistance and great linearity.

The UTC **BB179** is suitable for VCO (Voltage Controlled Oscillators) and Electronic tuning in UHF (Very High Frequency) tuners.

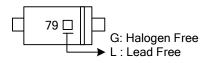
FEATURES

- * Excellent matching to 2% DMA
- * Low series resistance.
- * Great linearity
- * C28: 2.1 pF; ratio: 9

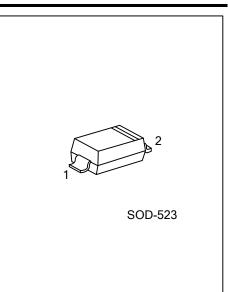
ORDERING INFORMATION



MARKING



www.DataSheet4U.com



ABSOLUTE MAXIMUM RATINGS

PARAMETER	SYMBOL	RATINGS	UNIT
Continuous Reverse Voltage	V _R	30	V
Peak Reverse Voltage (In series with a 10 k Ω resistor)	V _{RM}	35	V
Continuous Forward Current	I _F	20	mA
Storage Temperature	T _{STG}	-40~+150	°C
Operating Junction Temperature	TJ	-40~+125	°C

Note: Absolute maximum ratings are those values beyond which the device could be permanently damaged. Absolute maximum ratings are stress ratings only and functional device operation is not implied.

■ ELECTRICAL CHARACTERISTICS (T_J=25°C unless otherwise specified.)

PARAMETER	SYMBOL	TEST CONDITIONS	MIN	TYP	MAX	UNIT
Reverse Current	D	V _R = 30 V			10	nA
		V _R = 30 V, T _J =85 °C			200	nA
Diode Series Resistance	r _s	f = 470 MHz, V_R is the value at which C_d =9pF		0.6	0.75	Ω
Diode Capacitance	C_d	V _R = 1 V, f = 1 MHz	18.22		21.26	рF
		V _R = 28 V, f = 1 MHz	1.951		2.225	рF
Capacitance Ratio	$\frac{Cd(1V)}{Cd(2V)}$	f = 1 MHz		1.27		
Capacitance Ratio	$\frac{C_{d(1V)}}{C_{d(28V)}}$	f = 1 MHz	8.45		10.9	
Capacitance Ratio	$\frac{C_{d(25V)}}{C_{d(28V)}}$	f = 1 MHz		1.05		
Capacitance Matching	$\frac{\Delta C_{d}}{C_{d}}$	V_R = 1~28 V, in a sequence of 15 diodes (gliding)			2	%

www.Dat

UTC assumes no responsibility for equipment failures that result from using products at values that exceed, even momentarily, rated values (such as maximum ratings, operating condition ranges, or other parameters) listed in products specifications of any and all UTC products described or contained herein. UTC products are not designed for use in life support appliances, devices or systems where malfunction of these products can be reasonably expected to result in personal injury. Reproduction in whole or in part is prohibited without the prior written consent of the copyright owner. The information presented in this document does not form part of any quotation or contract, is believed to be accurate and reliable and may be changed without notice.

